Riding in Brisbane

Helping you ride around Brisbane safely and confidently

> Information and inspiration for your next riding experience



Dedicated to a better Brisbane

Contents

Welcome from the Chair	1
Let's get riding	2
Free workshops	3
Getting around Brisbane	4
Riding safely	6
BMX riding and mountain biking	8
Riding on the road	9
Brisbane's bikeway network	10
Map of Brisbane inner-city	12
Map of Brisbane North	14
Map of Brisbane South	16
Map of Brisbane East	18
Map of Brisbane West	20

Disclaimer

The material contained in this guide has been researched, assembled and included with all due care. Information contained in this guide is correct at the time of printing. Brisbane City Council should not be held responsible or liable for any losses, damages, charges and/or expenses incurred or sustained by any party relying on the material contained, incorporated or included in this guide. All editorial, maps and photographs appearing in this guide are strictly protected by copyright.

For more information, visit cyclingbrisbane.com.au or call Council on 3403 8888.

Welcome from the Civic Cabinet Chair for Transport



Every day, Brisbane City Council works with residents and local communities to make sure Brisbane is the best place to live, work and play – and that means a city which allows us to walk and ride easily and safely.

More people than ever are exploring their local neighbourhoods and looking for active and healthy ways of travelling to school or work.

Council is committed to expanding our city's active transport network to deliver safe, convenient and connected pathways for Brisbane residents, visitors and commuters. Encouraging active transport is all part of our balanced approach to reducing traffic congestion and a great way to stay active and healthy.

Since 2020, Council has delivered its largest investment in Brisbane's public and active transport network with projects including the Indooroopilly Riverwalk, new green bridges and new bikeways. With strong investment in our extensive active travel network and programs, Council continues to be dedicated to improving safety, connectivity and accessibility for Brisbane's residents and visitors. Over the last two years, Council's active transport network has evolved to provide more opportunities for riding and walking.

Whether it be for fun, fitness or the commute, I encourage you to take advantage of our safe, well-connected city and enjoy our beautiful Brisbane lifestyle by exploring the city on two wheels.

I look forward to seeing you out and about on Brisbane's bikeways.

Cr Ryan Murphy

Civic Cabinet Chair for Transport



Let's get riding

Cycling Brisbane is Brisbane City Council's free membership program that aims to make it easier for everyone to get riding and stay active in Brisbane.

Showcasing Brisbane's extensive active transport network, Cycling Brisbane provides access to free bike skills workshops for everyone and shares simple ways that riding can become part of your everyday life. Regular e-newsletters will share the latest riding news, tips and tricks to get you started or keep you riding your bike or e-scooter.

Join more than 25,000 people who have already signed up to Cycling Brisbane for free at **cyclingbrisbane.com.au**

Stay in touch via Instagram **@cyclingbrisbane** and remember to tag **#cyclingbrisbane** on your riding adventure. To help you take your riding adventures up a gear, we've compiled a list of the best Brisbane rides and bike paths to try. There's something for everyone: joy riders, sightseers, families, scenery-seekers, mountain-climbers and more.



Looking for some inspiration? Check out our guide to Brisbane's best rides.



Free workshops

Cycling Brisbane delivers a range of free workshops, allowing you to ride with improved confidence, skills and knowledge.

Our range of workshops are suitable for all ages and skill levels.

- **Children:** Kids can learn to transition from training wheels to two wheels and develop skills to have fun off-road and on bikeways.
- Electric bike tasters: Try out a pedal-assisted electric bike.
- **Riding on the road:** Learn tips and techniques for riding on the road.
- **Refresher riding:** Build your skills and knowledge to regain the confidence to start riding regularly again.

- **Mountain biking:** From basic skills to trail obstacles for beginner, intermediate and advanced levels.
- Maintaining a bike: Learn to change a tyre and keep your bike in working condition.
- **E-scooters:** Pilot of skills workshops to learn to ride safely and confidently on Brisbane's bikeways, shared pathways and roads, where permitted.



Scan the QR code to learn more about the range of workshops we offer.



Getting around Brisbane

Brisbane's *bikeways* are a great way of getting around Brisbane, with convenient connections to public transport and bike facilities.

Council is building a bikeway network for the whole city. Combining a bike or e-scooter ride with public transport can be a very practical way of getting to your destination.

Taking your bike or scooter on public transport

Bikes and privately owned scooters, are allowed on Brisbane trains at all times. However, there are some conditions about which carriages you can travel on. Visit **queenslandrail.com.au** for full details.

You can take your bike on the CityCat and CityFerry, provided there is enough space. CityCats have bike racks at the rear of the vessel. Passengers with folding bikes or kick scooters can travel on any mode of public transport at any time.

Parking and locking your bike or scooter

Parking for bikes and scooters is provided at most ferry terminals and train stations and at all busway stations. There are a range of bike shelters, racks, lockers and facilities located across Brisbane.



Scan the QR code To find out more information on bike parking and facilities.



You can also park your bike or scooter at a variety of public racks across the city.

🔆 TIP

When parking and locking your bike or scooter, we recommend using a D-lock to safely secure both the wheel and the frame.

Taking care of your bike and scooter

Here are some simple tips to help keep your bikes and scooters safe from theft:

- invest in a good quality lock
- store your bike or scooter in a secure place, as opposed to a communal area if possible

- take note of your bike or scooter serial number and register it with Queensland Police Service
- consider concealing a small GPS tracker on your bike or scooter.

Cycling Brisbane runs regular free workshops on how to maintain your bike. Scan the QR code on page three to learn more and book your spot at the next bike maintenance workshop.

Council also has over 14 repair stations located along Brisbane's extensive bikeway network. For repair station locations, visit **cyclingbrisbane.com.au/ new-riding/look-after-your-bike**



Riding safely

Wherever you ride, you will be sharing the space with other people. Always ride at a safe speed and consider other people using the road, bikeway or shared path.

Remember that in Queensland, you are required to wear a helmet when riding a bike or scooter. You also need to:

- keep at least one hand on the handlebars
- use a front and back light at night
- have a bell fitted to your bike or e-scooter.

Riding on footpaths and shared pathways

You can ride on the footpath in Queensland unless there are signs or markings stating otherwise. People walking have priority, so be sure to give them space and travel at a speed that will allow you to stop and avoid collisions. Be aware of other people on these paths and be sure to ring your bell to make other people aware of your approach.



Scan the QR code to watch Cycling Brisbane's animation video on sharing paths and roads.



E-mobility

Emerging new e-mobility technologies, particularly e-bikes and e-scooters, are becoming increasingly popular and many new riders are enjoying Brisbane's extensive active travel network.

Hire an e-scooter or e-bike

Council partners with Neuron and Beam to give people freedom, choice and access to use e-bikes and e-scooters around the city. Hiring an e-bike or e-scooter is the perfect way to see the city, ride to an event, commute to work, or to use when getting to and from public transport.

There are a range of flexible hiring and membership options to suit everyone including one off trips or daily, weekly and monthly hire.

Give it a go!

Whether you're starting out, looking to learn new skills or just want to try out an e-mobility device, we've got you covered.

- Register to be involved in e-bike or e-scooter workshops with Cycling Brisbane cyclingbrisbane.com.au/ about-our-workshops-events.
- Get out and take a ride on our network of bikeways. It's the safest and most enjoyable way to start your e-mobility journey – cyclingbrisbane.com.au/bikeways.
- Take a ride with one of our e-mobility partners.



Want to know where you can and can't ride your scooter or e-bike? Visit **cyclingbrisbane.com.au/e-wheeling** to find out more.



BMX riding and mountain biking

BMX riding and mountain biking are two of Australia's fastest growing recreational activities, with both now considered Olympic sports. Brisbane has plenty of facilities for these popular types of riding.

BMX riding

BMX riding is an outdoor sport that the whole family can enjoy. There are more than 20 parks across Brisbane that offer BMX facilities for fitness, fun and recreation and cater for different skill levels. Council has also completed two state-of-the-art tracks at Bracken Ridge and Darra BMX parks.

Visit **brisbane.qld.gov.au** and search 'BMX parks' for a list of BMX facilities.

Mountain biking

Mountain biking is a great way to explore the outdoors with each ride presenting unique challenges based on the environment. South East Queensland has a number of mountain biking areas catering to a range of ages and abilities. Some of the most popular are:

- Bayview Conservation Park
- Bunyaville Conservation Park
- Daisy Hill Conservation Park
- Eastern Escarpment Conservation Area
- Mt Coot-tha Forest
- Redlands Track Park.

For more information about mountain biking, including trail maps, virtual tours and videos and how to book free mountain biking and BMX skills workshops, visit **cyclingbrisbane.com.au/ riding-types** and select 'mountain biking'.



Riding on the road

When riding on the road, you must obey the general road rules as well as the specific road rules for bike riders.

You can choose to ride in a bike lane where one is provided but you don't have to. Bike riders can ride two abreast but must stay within 1.5 metres of each other.



Scan the QR code To find out about the rules for riding e-scooters on roads.

When riding on the road, remember to be aware, be safe and be seen.

To learn skills and tips for riding on the road, register for one of Cycling Brisbane's 'Bike riding skills for adults' workshops at **cyclingbrisbane.com.au/events**

Remember: one metre matters

In Queensland, it is compulsory for people driving a car to stay at least:

- one metre away when passing a bike rider in a 60km/h or lower speed zone
- 1.5 metres where the speed limit is more than 60km/h.

The minimum passing distance also applies when you want to go around two people on bikes who are riding beside each other.



Brisbane's bikeway network

Use these simplified maps of some of Brisbane's bikeway network to see where you can ride in the city.

Brisbane is home to an extensive network of bikeways and shared pathways. These are a great way of getting to and from a variety of destinations such as shops, parks, cafes, bus and train stations, schools and universities.

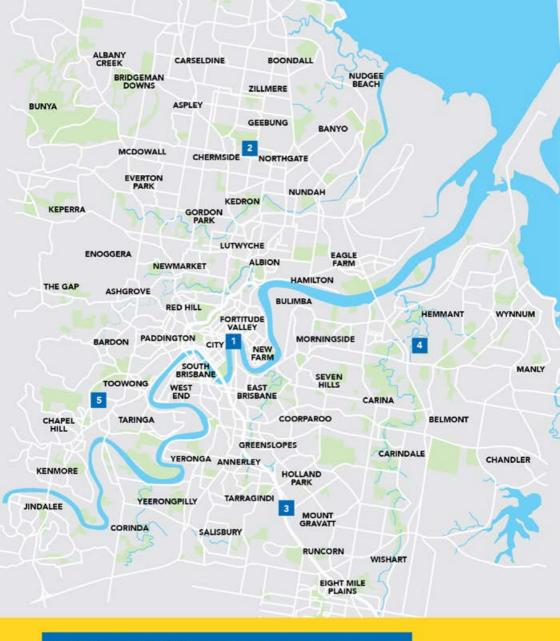
Did you know that one of Brisbane's best bikeways might be closer to you than you think?

One third of people in Brisbane live within 300 metres of at least one of the bikeways featured below, and almost two thirds live within a kilometre. These maps show a selection of the popular routes that you can take by bike, scooter or on foot.

Be inspired to ride somewhere near to you or find out what other parts of the city you can explore on wheels. It's time to get riding and explore Brisbane's bikeways!



Scan the QR code For more detailed information and journey planning suggestions.



Brisbane's bikeway network maps

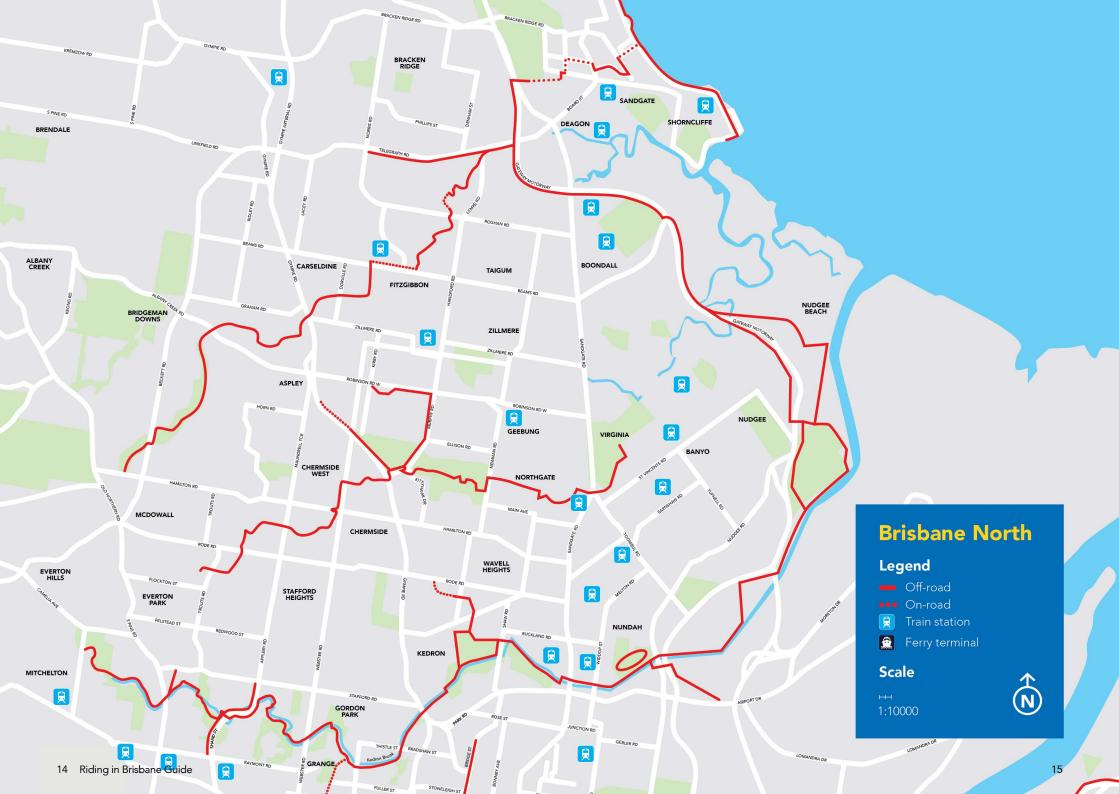


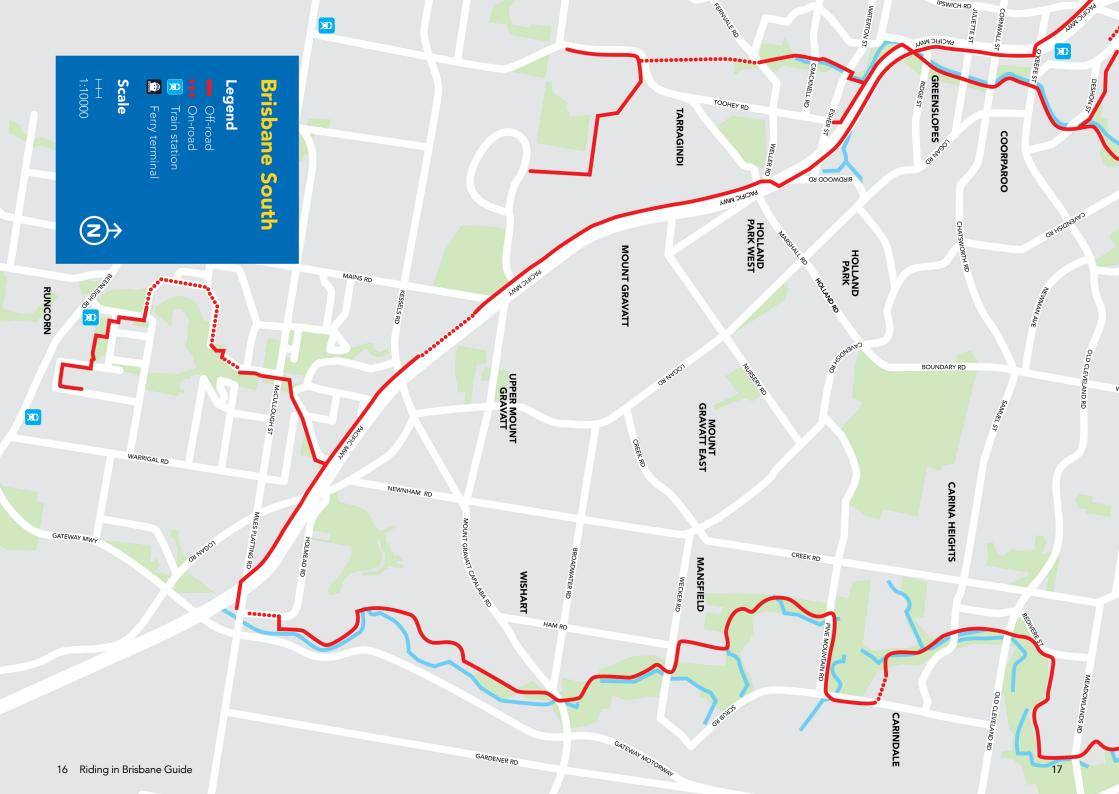
3 Brisbane South4 Brisbane East

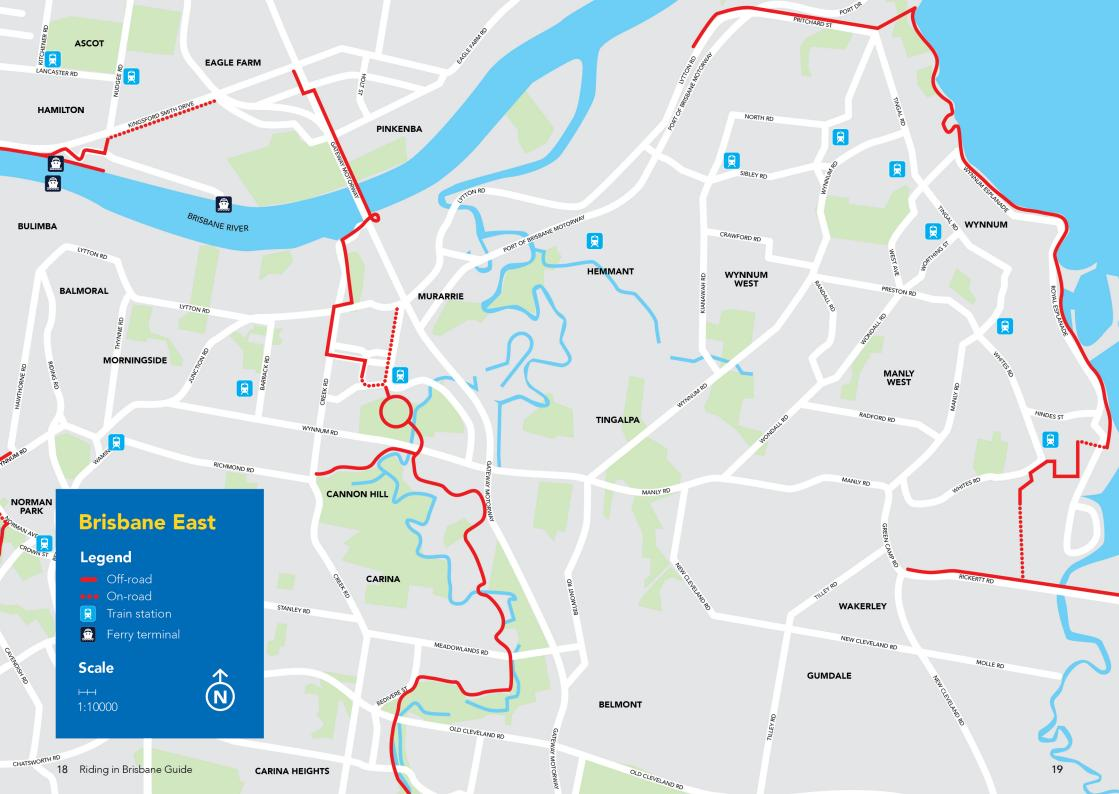


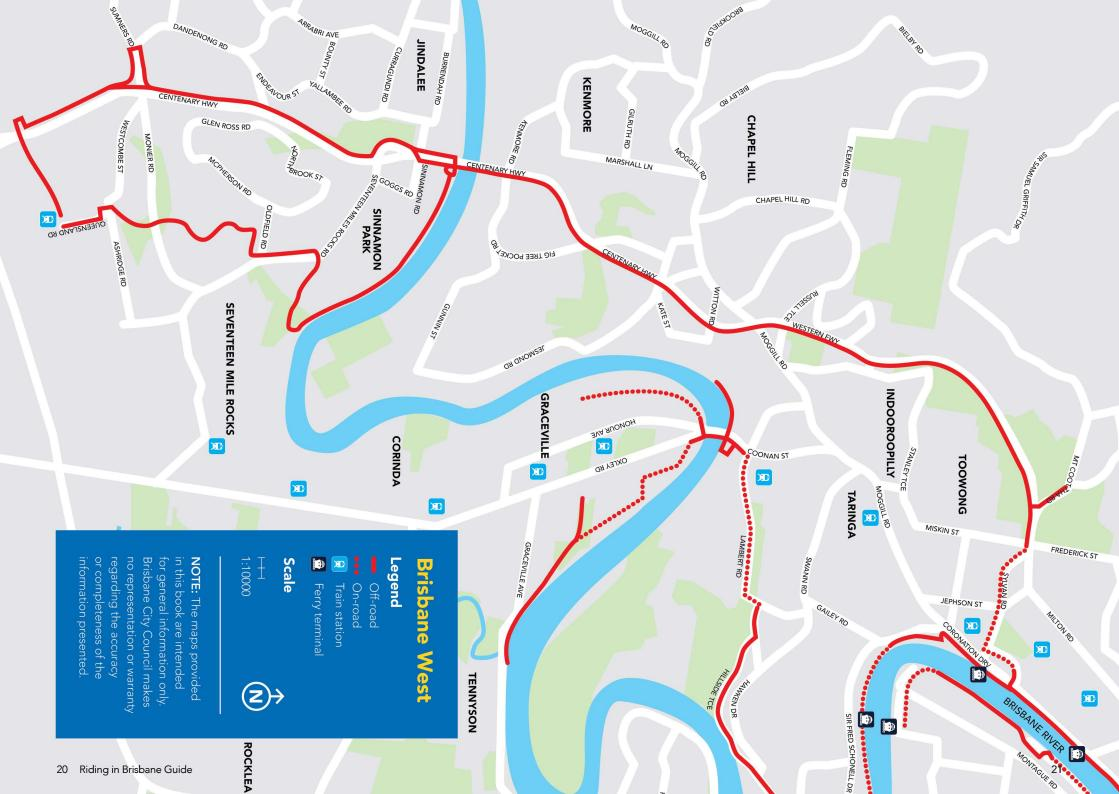
5 Brisbane West











O Share your two wheel adventure @cyclingbrisbane or via #cyclingbrisbane cyclingbrisbane.com.au

Brisbane City Council GPO Box 1434 Brisbane Qld 4001

Every effort is made to ensure that information is correct at time of printing







CA21-1240025-01-6090 ©2022 Brisbane City Council brisbane.qld.gov.au3403 8888

- f /BrisbaneCityCouncil
- 🈏 @brisbanecityqld
- O @brisbanecitycouncil